# M26/M30/M40/M50



**TECHNICAL DATA SHEET** 

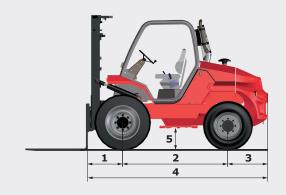


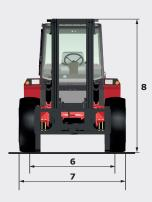






	M30-2 / M30-2H		M30-4
Lifting			
Max. capacity	3 000 kg at 500 mm CDG		
Lifting height (standard mast)	3.70 m		
Max. lifting height		7.00 m	1
Unladen time			
Lifting	0.5 m/s		
Lowering	0.5 m/s		
Tyres			
Forward	14.5 R20 18PR MPT80 TL		400/70-20 150B T37 STAB TL
Backward	10R 17.5 134/132 M G291		10.5/80-18 10PR TG42 TL
Braking			
Service brake		Oil immersed multi-disc brak	ing on front/rear axles
Parking brake	Oil immersed multi-disc mechanics on the front axle		
Engine	PERKINS - STAGE 3B		
Туре	PERKINS 854F-E34T 54009.1.1		
Cubic capacity	3400 cm <sup>3</sup>		
Power	75 cv / 55.5 kW		
Max.torque	318 Nm at 1400 tr/min		
Injection	Direct		
Cooling	Water		
Laden drawbar pull	4 670	daN	6290 daN
Transmission	Torque converter	Hydrostatic	Torque converter
Gearbox	Mechanical		Mechanical
Reversing shift	Electro-hydraulic	Electro-magnetic	Electro-hydraulic
Number of gears (forward/reverse)	4/4		4/4
Max. travel speed		luce (In	
(may vary according to applicable regulations)	22.1 km/h		21.6 km/h
Front axle differential lock	yes		no
Control for 2/4 wheel drive	no yes		
Controls		Hydro-proportional levers	s for all movements
Hydraulics			
Pump	Gear pump 97 l/min - 245 bar		
Capacities			
Hydraulic oil	80		
Fuel	85		
Unladen weight (with standard mast forks)	5 290 kg		5 485 kg
Dimensions			
1. Front wheel centre to carriage		0.75 m	1
2. Wheelbase	1.99 m		
3. Rear wheel centre to rear face	0.76 m		
4. Overall length to carriage	3.49 m		
5. Ground clearance	0.37 m		0.38 m
6. Inside tyre width	1.55 m		1.52 m
7. Overall width	1.90 m		1.92 m
8. Overall height	2.72 m		
Standard forks (length x width x thickness)	1200 x 125 x 40 mm		
Turning radius	3.49 m 4.27 m		
Tilt standard mast (forward/backward)	511.	6° / 12	
Noise and vibration		J / 12	
Noise at driving position (LpA)	76 dB		
Environmental noise (LwA)	104 dB		
Vibration to whole hand/arm	<2.5 m/s <sup>2</sup>		
	0.97 m/s <sup>2</sup>		





FT068EN\_C\_0814\_M26\_M30\_M40\_M50



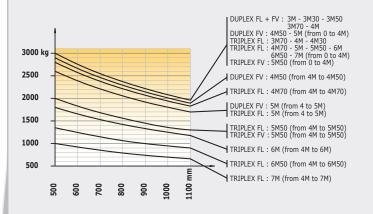
# **Load charts**

## M 26

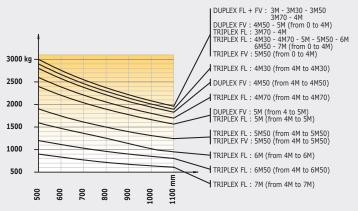
### Without sideshift With sideshift DUPLEX FL + FV : 3M - 3M3 - 3M5 - 3M7 - 4M - 4M5 **3000 kg** TRIPLEX FL : 3M7 - 4M - 4M3 DUPLEX FL + FV : 3M - 3M3 - 3M5 - 3M7 - 4M TRIPLEX FL : 3M7 - 4M 3000 kg 2500 TRIPLEX FL: 4M7 2500 J TRIPLEX FL : 4M3 DUPLEX FL + FV: 5M TRIPLEX FL : 5M DUPLEX FL + FV : 4M5 2000 2000 TRIPLEX FL : 4M7 DUPLEX FV: 5M5 TRIPLEX FL + FV: 5M5 DUPLEX FL + FV: 5M TRIPLEX FL : 5M 1500 1500 DUPLEX FV: 6M TRIPLEX FL: 6M DUPLEX FV: 5M5 TRIPLEX FV + FL: 5M5 1000 1000 TRIPLEX FL : 6M50 UPLEX FV: 6M TRIPLEX FL : 6M TRIPLEX FL : 6M50 500 500 TRIPLEX FL : 7M m mm 200 8 8 8 8 000 200 800 80 00 1100 8 20 õ

M 30

## Without sideshift



### With sideshift



FV = Full Visibility FL = Free Lift

This brochure describes versions and configuration options for Manitou products which may be fitted with different equipment. The described in this brochure may be standard, optional or not available depending on version. Manitou reserves the right to change the specifications shown and described at any time and without prior warning. The manufacturer is not liable for the specifications given. For more information, contact your Manitou or to available depending on version. Manitou reserves the right from actual products. List of specifications is not comprehensive. The logos and visual identity of the company are the property of Manitou and may not be used without authorisation. All rights reserved. The photos and diagrams contained in this brochure are provided for information only. MANITOU EFS 4. Limited company with board of directors - Share capital: 39,547,824 euros - 857 802 508 RCS Nantes

CE

Your nearest MANITOU dealer:



Head office : B.P. 249 - 430 rue de l'Aubinière - 44158 Ancenis Cedex - France Tél. : 00 33 (0)2 40 09 10 11 - Fax : 00 33 (0)2 40 83 36 88 www.manitou.com